

# AIP Convertible Private Debt Fund LP\*

(Formally AIP Global Macro Fund LP)

As of April 30, 2020

\$80.10 per share

CLASS A | AIP 101 As of April 30, 2020

## **FUND PROFILE**

Inception Date: November 1, 2013

Minimum Investment: accredited \$25,000

Non-individuals non-accredited \$150,000

20%3

non-accredited \$150,000

Redemptions: Monthly (180 Days Notice)

Management Fee: Class A - 2% Trailer Fee - 1%

......

Pricing: Monthly

RRSP Eligible: No

## **RISK RATING**

Performance Fee:

The risk rating of this fund is high.

LOW	MEDIUM TO LOW	MEDIUM	MEDIUM TO HIGH	HIGH
	10 LOW		10111011	

Generally, the rating is based on how much the Fund's returns have changed from year to year. It doesn't tell you how volatile the Fund will be in the future. The rating can change over time. A fund with a low risk rating can still lose money.

## **FUND CODES**

Class A	AIP 100
Class F	AIP 200

### For sales inquiries, please contact:

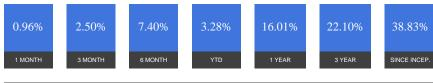
200 Bay Street, Suite 2700 Toronto, ON M5J 2J1 Toll Free: 1.866.299.9906 Email: invest@ninepoint.com www.ninepoint.com

Ninepoint Partners LP

## **STRATEGY**

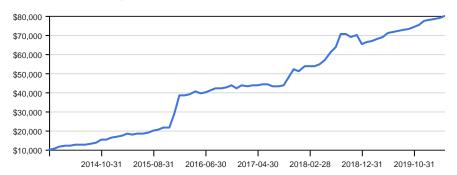
The investment objective of the Fund is to generate superior returns through the investment in alternative strategies that the Advisor believes have the potential to provide substantial upside. The Advisor adheres to socially responsible investing on a best efforts basis and has a broad mandate of identifying attractive investment opportunities that include, but are not limited to, seed capital, small capitalization investments, private placement investments, and debt instruments, including convertible debt instruments. The Fund may invest in securities that are generally more volatile in nature with limited or no liquidity. <sup>1</sup>

# HISTORICAL PERFORMANCE - CLASS A (%)<sup>2</sup>



	JAN	FEB	MAR	APR	MAY	JUN	JUL	AUG	SEP	ОСТ	NOV	DEC	YTD
2014	6.58	6.92	4.90	0.75	2.81	0.48	0.40	6.54	2.70	10.58	2.44	5.15	62.81
2015	4.72	2.28	5.03	-1.52	0.77	2.30	2.52	3.61	4.19	3.59	0.84	34.09	77.04
2016	33.21	-0.60	1.91	3.59	-2.30	1.49	2.50	2.41	0.10	1.00	3.41	-3.82	46.28
2017	3.26	-0.41	0.53	0.64	1.36	-0.18	-2.88	-0.09	1.99	8.53	9.36	-1.99	21.20
2018	5.41	-0.46	0.52	1.49	4.28	7.19	4.57	10.70	-0.34	-2.40	1.56	-6.41	28.07
2019	1.07	0.92	1.96	1.15	3.42	0.63	0.62	1.10	0.05	1.96	1.07	2.89	18.15
2020	0.76	0.55	0.97	0.96	-	-	-	-	-	-	-	-	3.28

### GROWTH OF \$10,000 INVESTED



Disclaimer: Commissions, trailing commissions, management fees, and expenses all may be associated with investments in investment funds. Please read the Offering Memorandum (OM) before investing. The indicated rates of return are the historical annual compounded total returns including changes in share value and reinvestment of all dividends and do not take into account sales, redemption, distribution, or optional charges or income taxes payable by any security holder that would have reduced returns. Investment funds are not guaranteed, their values change frequently, and past performance may not be repeated. For accredited investors only.



# AIP Convertible Private Debt Fund LP\*

(Formally AIP Global Macro Fund LP)

As of April 30, 2020

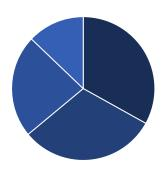
1Please refer to the "INVESTMENT OBJECTIVE AND STRATEGIES OF THE PARTNERSHIP" section of the Offering Memorandum (OM) for more detailed information regarding the Fund's investment objective and strategies.

<sup>2</sup>The indicated rates of return are the historical annual compounded total returns including changes in share value and reinvestment of all dividends. Please refer to the Disclaimer for additional information.

<sup>3</sup>A performance fee will be paid quarterly on the last business day of each calendar quarter (each a "Performance Valuation Date"). The performance fee will be equal to 20% of the increase in the net asset value of each Unit (the "Net Asset Value per Unit") from the previous High Water Mark for such Unit. The "High Water Mark" for a Unit issued more than 12 months before the Performance Valuation Date is the highest Net Asset Value per Unit on each of the four previous Performance Valuation Dates. The "High Water Mark" for a Unit issued less than 12 months before the Performance Valuation Date is the highest of the Net Asset Value per Unit on the date of issuance of the Unit and on each subsequent Performance Valuation Date. if any, prior to the Performance Valuation Date on which the Performance Amount is to be paid.

## **ASSET ALLOCATION**

- Domestic Loans 33%
- Equities 31%
- Foreign Loans 23%
- Cash & Cash Equivalents 13%



## STATISTICAL ANALYSIS

Annualized Return (Since Inception)  Standard Deviation (Since Inception)	38.83% 19.91
Standard Deviation (Since Inception)	19.91
Standard Deviation (Rolling 12 Month)	5.19
Sharpe Ratio (Since Inception)	1.88
Sharpe Ratio (Rolling 12 Month)	2.87
Max Drawdown	-7.55
Total Positive Months	63
Total Down Months	13















Best Private Debt Fund for best 1, 3 & 5 Year Returns Nominee Best Event Driven and Credit Hedge Fund in US Award in recogniition of support for UN's SDGs Best Macro Hedge Fund 2017 Nominee 2014

AIP Asset Management Royal Bank Plaza South Tower, 200 Bay St, Suite 3240, Toronto, Ontario, CA M5J 2J1 T 416-601-0808 E info@aipassetmanagement.com

Disclaimer: Commissions, trailing commissions, management fees, and expenses all may be associated with investments in investment funds. Please read the Offering Memorandum (OM) before investing. The indicated rates of return are the historical annual compounded total returns including changes in share value and reinvestment of all dividends and do not take into account sales, redemption, distribution, or optional charges or income taxes payable by any security holder that would have reduced returns. Investment funds are not guaranteed, their values change frequently, and past performance may not be repeated. For accredited investors only.